

SERVICE MERCURY BULLETIN OUTBOARDS

Number: 76-13

: 7/23/76

CIRCULATE TO:

SERVICE MGR.

PARTS MGR.

MECHANICS

Place in Your "Service Bulletins Binder

- A. Merc 650 Rear Cowl Mounting Screw Insulation
- B. Merc 500 Crankcase to Cylinder Block Seal
- C. Merc 200 Upper End Cap Mount Screw Tab Washer
- D. Second Owner Product Registration

A. MERC 650 REAR COWL MOUNTING SCREW INSULATION

(Attach Service Bulletin Sticker to P. 5B-1 of Your Service Manual.)

To eliminate spark jump (caused by plug cap breakdown) on Merc 650 models, insulate the top rear cowl seal hinge mounting screw from the Nos. 1 and 2 spark plugs. (Figure 1) Use screw (A-10-75794), washer (A-12-75806) and cap (A-75805) in combination (Figure 2) to insulate. These parts will back-fit **all** 3-cylinder Merc **650** model outboards.

Order a quantity of these screws, washers and caps from your Branch or Distributor to install on customer Merc 650's when completing other routing repair/tuneups.

A-10-75794 - Screw

A-12-75806 - Washer

A-75805 - Cap




Figure 1. Insulation Location

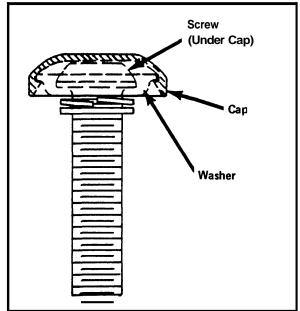


Figure 2.

B. MERC 500 CRANKCASE to CYLINDER BLOCK SEAL

(Revision of Service Bulletin No. 76-1)

(Attach Service Bulletin Sticker to P. 5C-10 of Your Service Manual and on Outboard Service Bulletin No. 76-1.)

The Merc 500 presently is using Loctite 514 (C-92-75505) on the production assembly line for sealing the crankcase to the cylinder block; therefore, disregard the information in Outboard Service Bulletin No. 76-1 which recommends 1,octite 504 (C-92-73061) for use on the Merc 500.

Use only Loctite 514 (C-92-75505) on service work that requires resealing of the Merc 500 crankcase to the cylinder block.

C. MERC 200 UPPER END CAP MOUNT SCREW TAB WASHER

(Attach Service Bulletin Sticker to P. SA-14 of Your Service Manual.)


A tab washer (C-14-75670) and screw (C-10-73456) now are available for the Merc 200 upper end cap. Three of the tab washers and screws are required for each end cap (will back-fit).

Order a quantity of each from your Branch or Distributor for installation on the Merc 200 when making repairs. Install as shown in Figure 3.

C-10-73456 - Screw, Merc 200 Upper End Cap

C-14-75670 - Tab Washer, Merc 200 Upper End Cap





D. SECOND OWNER REGISTRATION

Second owner product registration cards ("Mercury Marine Product Registration · Registration of 'Used' Product"), which are attached in all owners' "Operation and Maintenance Manuals" (Figure 4), are intended solely for registration of USED Mercury Products.




Figure 4. "Used" Product Registration Card

Many of these cards, however, are being mailed to the factory in error to cover registration of <u>new</u> products.

If a customer sells or trades his Mercury Product, the "Operation and Maintenance Manuai" (with card) should be given to the new owner (or dealer), and the card should be filled out immediately and mailed to the factory (to update factory computer registration files).

NOTE: Warranty coverage is NOT extended or transferred to second owners.

