



No. 2000-10 (Mercury Jet Drives No. 2000-01)

Circulate to: Sales Manager Accounting Service Manager Technician Parts Manager

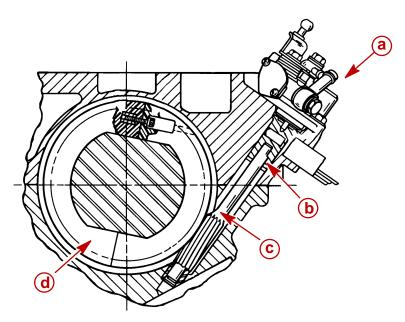
# Oil Pump Coupler/Bearing – Sport Jet 175

# **Models Affected:**

175HP Sport Jets: 1997, 1998, 1999 Model year product

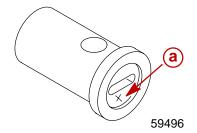
Serial number range = 0E249035 through 0E369299

Mercury Marine will replace the coupler/bearing on affected Sport Jet 175 powerheads as listed above.



- a Oil Pump
- b Coupler/Bearing
- c Driven Gear
- d Oil Gear

The new coupler/bearing can be identified by a "X" scribed on the end or a "-3" molded at the same location. See figure below for location of the identification mark.



a - Identification Mark

## OWNER NOTIFICATION

A letter will be sent to every registered owner of the affected Sport Jet 175. The letter will advise the owner to return their jet boat to their Sport Jet servicing dealer or any authorized Mercury Marine outboard servicing dealer for the inspection/replacement.

## **DEALER INVENTORY**

#### **Service Parts**

Visually inspect the coupler/bearings in **your** parts inventory. If they do not have the identification ("X" or "-3") marked on the end, return them with a warranty claim referencing the service bulletin (2000-10). **DO NOT USE THEM FOR REPAIRS. REMOVE THEM FROM YOUR INVENTORY AND USE ONLY THOSE COUPLER/BEARINGS SPECIFIED IN THIS BULLETIN.** 

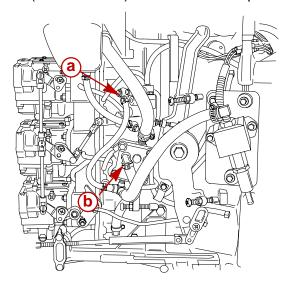
#### **Boats**

All boats in inventory (new or used) with Sport Jet 175's that fall in the affected serial number range must be inspected. Remove the oil pump and inspect the end of the coupler/bearing for identification marks as described previously. If there are no marks on the coupler/bearing indicating the change, replace the coupler/bearing.

Page 2 of 6 MAY 2000 2000-10

# CORRECTION

Remove two screws securing the oil injection pump to the powerhead. Pull pump away from the powerhead exposing the coupler/bearing. Pull coupler out of bore. Install new coupler/bearing in the bore and connect to the driven gear. Apply Loctite 271 to threads of attaching screws and secure oil pump to powerhead. Torque screws to 25 lb. in. (2.8 N•m). Refer to the service manual (90-852396R1) for more detailed procedures.



55087

- a Pump
- **b** Fuel Pump

#### PARTS REQUIRED

Qty. one (1) of coupler/bearing – part # 41429A 2

#### **WARRANTY**

Mercury Marine will credit the dealer for the cost of part(s) and labor for one year from the issuance of this bulletin. Please note the month and year located at the lower corner of each page.

Complete warranty claim listing:

- Only the Outboard Service Bulletin: 2000-10
- Powerhead serial number(s)
- Qty. 1 coupler/bearing P/N 41429A 2
- Five tenth (0.5) hour labor
- Warranty Flat Rate Code: JO17
- Part Code: 752
- Failure Code: 00

US and Canada: Complete/process claim via Midas or return warranty claim form. All replaced coupler/bearings must be returned to Mercury.

INTERNATIONAL: Follow instructions issued by Marine Power International office or by your distributor.

2000-10 MAY 2000 Page 3 of 6

Page 4 of 6 MAY 2000 2000-10



**Mercury Marine** *Marine Products and Services* 

W6250 Pioneer Road P.O. Box 1939 Fond du Lac, WI 54936-1939 USA Phone: 920-929-5000 www.mercurymarine.com

Dear Mercury Marine Customer:

Our records indicate that you are the owner of a Sport Jet 175 included in a recall. Mercury Marine has authorized the inspection/replacement of the coupler/bearing.

## WHAT YOU SHOULD DO

Contact your authorized dealer, preferably the one who sold you the engine, and make arrangements to determine if your engine needs to be repaired. The dealer will refer to Mercury Marine Service Information Bulletin 2000-10 for instructions. Coverage of this Service Bulletin is valid until May of 2001. You must deliver your engine to the dealer and present this letter, the reverse side of which is a claim-form your dealer needs to send to us for reimbursement.

**NOTE:** If your boat is in storage, you may want to wait until you remove it from storage to have this service performed.

#### WHAT WE WILL DO

We will reimburse the authorized dealer for the replacement of the coupler/bearing in line with the service bulletin.

We apologize for any inconvenience this recall may have caused you. However, we have taken this action to assure your boating enjoyment and continued satisfaction with our product.

Sincerely,

Mercury Marine

2000-10 MAY 2000 Page 5 of 6

THE UNIT AS NECESSARY FOR TESTING AND/OR INSPECTION.

Page 6 of 6

	MERC	YIRV	WARRAN	ΓΥ CLAI	M		_			
	MERC		<b>A</b> DESIGNATION OF THE PARTY OF	DATE RECEIV		ATERROMS	8 <b>b</b>	ENGINE	SERIAL NUMBER	•
									· · · · · · · · · · · · · · · · · · ·	DATE FAILED
CUSTOMER NAME			DEALER CODE					PRODUCT (CHECK ONE ONL	Υ)	
ADDRESS			DEALER NAME					OUTBOARD		DATE REPORTED
								STERNDRIVE		DATE REPAIRED
CITY, STATE, ZIP			DEALER ADDRESS					INBOARD INFLATABLES		HOURS USED
MODEL / SERIAL NUMBER			CITY, STATE, ZIP					X JET		
			ORDER NUMBER LABOR RATE					QUICKSILVER P&A (ATTACH RECEIPT)		
DATE OF SALE			ORDER NUMBER LABOR RATE				OTHER - SPECIFY			
ESCRIPTION (	OF FAILURE Oil Pum	p Coupler/Bearing	y - Service E	Bulletin	2000-10		B			
	011 1 4	p coupler, bearing	, 501 1100 1	741100111	2000 10					
							H			
AILURE CODE	FAILURE CODE DESCRIPTION	note: wark? Ceived with c. Bltn. Adj. pate to be o	NTY CLAIM MUST BE F	E- PRE-AUTHORI	ZATION NUMBER	NTER DATE				
752-00	Oil Inj. System-Se	r. Bltn. Adj. DATE TO BE O	CONSIDERED FOR APPROVI	XC.						
		REPAIR PARTS ID	<del> </del>			Y		R PERFORMED PER	1 60	
QTY	PART NUMBER	PART DESC		LIST PR	e <b>t</b> (6	OTAL .	CODE	DESCRIPTION	HOURS	DOLLARS
1	41429A2	Coupler/Bearing	3				J017		0.5	
						-				
								1000,000,000		
								1(e) Al #A:		
		A LINE WATER TO A CONTRACT OF THE CONTRACT OF						TOTAL PAR	115	
								<b></b>	IB TOTAL	
									TAX	
								(RECEIPT	LABOR ATTACHED)	
								(ATTACH IF OVER	GHT RECEIPT R \$10.00)	
									io e respail	
								ATTEN	TION	
-										
	AUTHORIZE THE ABOVE REPAIR	WORK TO BE DONE AND PERMISSION TO OPERATE								

CUSTOMER AUTHORIZATION